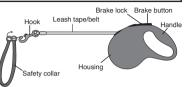
Directions

INSPECT LEASH AND COLLAR **BEFORE EACH USE**



Make sure that all parts of the leash and your dog's collar are in good condition. If any part of the leash or your dog's collar are damaged, frayed or broken, do not use the leash.

ATTACHING THE LEASH

• Alway use the enclosed safety collar in addition to your dog's collar or harness as illustrated.



The safety collar prevents snap-back if the dog's collar or harness breaks, or if the leash disconnects from your dog's collar or harness.

 Attach the hook of the leash to the D-ring of your dog's collar or harness. Never attach it to your dog's ID tag **ring.** That ring is not intended to be attached to the leash and could break Make sure that the hook is fully closed and securely attached to the collar or harness D-ring and the rings of the safety collar.

DETACHING THE LEASH

Make sure your dog is under control. Fully retract the leash before detaching it.

WHAT TO DO IF THE TAPE/BELT GETS WET

Pull the tape/belt out of the leash housing as far as it will go and lock the brake. Leave it to dry overnight in a place that is out of reach of children. When the tape/belt is dry, carefully and slowly retract the leash to keep it under control.

USING THE LEASH

Always hold the leash by the handle, never by the tape/belt. Never tie leash around a tree, pole, or any other object.







To bring your dog nearer, follow these steps and never touch the tape/belt:



b. Step toward your dog and at the same time bring your arm to your side.

c. Release the brake brake button again.

d. Repeat as needed.

For more information about flexi[™] and the entire line please call 1-855-353-9462 or visit our web page www.flexi-northamerica.com





all parts) is warranted by the manufacturer for a period of two years from the date of purchase to be free from defects in materials and workmanship as originally supplied by the manufacturer This Limited Warranty is extended only to the

original purchaser. In the event of a defect, either return the leash to the place of purchase or send it with your purchase receipt to the address mentioned below. This Limited Warranty will not apply to broken, damaged, or fraved leash cords/tapes/belts or other parts of the leash caused by dog chewing, rough surfaces, or other misuse or abuse.

REPAIRS

Do not attempt to repair this leash. Do not open

the leash housing. The leash housing contains

a pre-wound spring that can cause injury if

opened. See LIMITED WARRANTY. Opening

LIMITED WARRANTY

This flexi[™] retractable dog leash (including

the housing will void the Limited Warranty.

flexi North America, LLC 2405 Center Park Dr. Charlotte, NC 28217

www.flexi-northamerica.com



Because this leash is retractable, it requires special precautions to reduce the risk of injury. Read this pamphlet before using your leash and save it for future reference.



Special Precautions

Who can use this leash?

This leash should only be used by responsible people who have read and can follow all of these precautions. Anyone who uses this leash must be able to control the dog and watch the dog closely at all times to keep it from running off or wrapping anyone in the tape/belt. Keep out of reach of small children. Never let anyone play with this leash.

Is this leash right for your dog?

- Do not use this leash with a disobedient or uncontrollable dog, since they are more likely to wrap the tape/belt around people or to run off at high speeds.
- Only use this leash with a dog that does not exceed the weight limit listed on the leash.
 Even small dogs can pull hard enough to injure you, particularly because the length of the leash allows dogs to run and build up speed. Follow all of these precautions even with a small dog.

Consider where you will go

You can use the flexi[™] retractable leash

anywhere you would normally go with your dog. However, the leash is designed to give your dog more freedom while on a leash. For example, if you go to the vet, groomer or any crowded place, you cannot give your dog the • Do not allow slack to build up in the tape/

additional freedom. You need to have the leash

fully retracted and the brake locked. (Please

may want to consider using a regular, non

retractable leash in these circumstances.

refer to paragraph "Injury to Bystanders"). You

Use this leash only as intended

Follow the "Directions" section in this pamphlet.

leash. Never use more than one flexi[™] leash

Never attach more than one dog to the

Never attach any accessories to the leash

housing unless they are sold or approved

CUTS AND BURNS

If the tape/belt runs across your skin, it can

cause abrasions (like a rope burn) or severe

tape/belt wraps around any part of the body.

Avoid contact with the tape/belt and never

let it wrap around any part of your body.

cuts. Cuts and burns are more likely if the

at a time.

bv flexi™.

- bolito allow stack to build up in the tabe? belt – you might get tangled in the slack.
 Do not touch the tape/belt if the tape/belt wraps around you. Turn around or pass the handle from one hand to the other to unwrap yourself. (See "Finger Amputation and Fractures")
- If you want to further reduce the risk of cuts and burns, you can wear long sleeves and pants to protect your arms and legs.

FINGER AMPUTATION AND FRACTURES

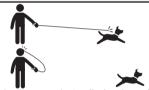
If the tape/belt wraps around fingers or catches on a ring, a hard pull on the leash can amputate fingers or break

bones.
Avoid touching the tape/ belt when the leash is attached to your dog and never let the tape/ belt wrap around hands or fingers.

- Do not hold the tape/belt.
- Do not grab the tape/belt to control your dog.

If the tape/belt gets entangled in a bush or other object, gain control of your dog before disentangling it. Do not touch the tape/belt if your dog can pull on it.
If you want to further reduce the risk of finger amputation and fractures, you can take off any rings and wear sturdy gloves.

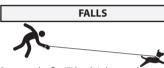
EYE AND FACE INJURIES



If the leash or your dog's collar breaks, or if the leash disconnects from your dog's collar, the tape/belt and hook can snap back with enough force to cause serious eye damage, broken teeth, cuts, and bruises. If the tape/ belt is under enough tension, this can happen even when the leash is locked.

- Follow instructions for inspecting, attaching and detaching the leash in the "Directions" portion of this pamphlet.
- Attach the safety collar around your dog's neck and attach the hook to your dog's regular collar. The safety collar prevents snap-

back if the dog's collar or the hook breaks, or if the leash disconnects from your dog's collar. When using a harness, pull the safety collar through at least one harness strap and connect the rings of the safety collar with the D-ring and the hook as illustrated in the "Directions" portion of this pamphlet.



Because the flexi[™] leash is longer than regular leashes, your dog can build up more speed and pull on it harder, possibly pulling you to the ground.

- If your dog starts running away from you, immediately press the brake button to keep your dog from building up too much speed.
 If your dog has already built up speed, you will be pulled when you hit the brake or if the dog reaches the end of the leash.
- Do not allow slack to build up in the tape/ belt – your dog may run and build up speed until the slack runs out, suddenly pulling you.
- Have secure footing. Do not use the leash while on wheels (for example, a bike, skateboard or roller blades).

INJURIES TO BYSTANDERS



Bystanders are at risk of all of the injuries described in this pamphlet. In particular, they can be cut by the tape/belt if they contact it or if it wraps around them. They might also trip on the leash. Bystanders include runners, people on skates or bikes ... Pay special attention to these bystanders as they may approach at high speeds.

- Be aware of bystanders. They might not notice the tape/belt. Control your dog and keep the tape/belt away from them.
- When around other people or animals, shorten the leash and keep your dog at your side with the leash locked.
- Avoid using the flexi[™] leash near small children, including children in strollers.
- If the tape/belt gets wrapped around someone, tell them not to touch the tape/ belt. Gain control of your dog and do not touch the tape/belt if your dog can pull on it.